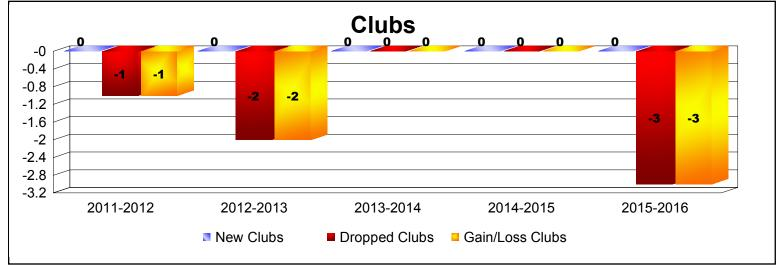
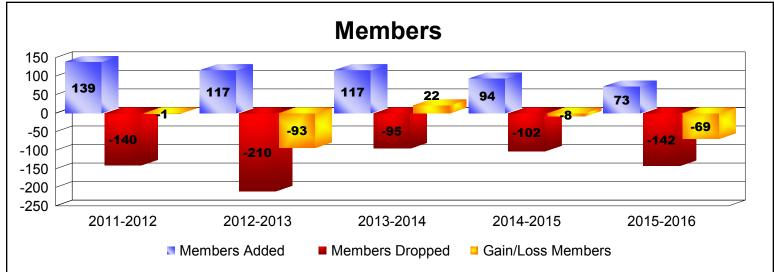
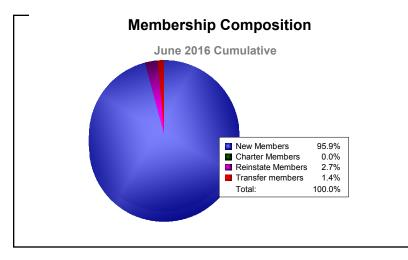
District 14 N

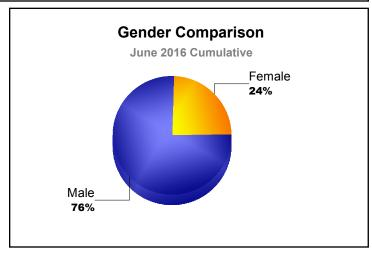
As of June 2016 Cumulative

| Year | New Clubs | Dropped Clubs | Gain/ Loss Clubs | New Members | Charter Members | Reinstate Members | Transfer Members | Total Member Added | Total Members Dropped | Gain/ Loss Members |
|-----------|--------------|------------------|------------------------|----------------|--------------------|----------------------|---------------------|--------------------------|-----------------------------|--------------------------|
| 2011-2012 | 0 | -1 | -1 | 77 | 46 | 8 | 8 | 139 | -140 | -1 |
| 2012-2013 | 0 | -2 | -2 | 106 | 0 | 7 | 4 | 117 | -210 | -93 |
| 2013-2014 | 0 | 0 | 0 | 100 | 1 | 7 | 9 | 117 | -95 | 22 |
| 2014-2015 | 0 | 0 | 0 | 87 | 1 | 5 | 1 | 94 | -102 | -8 |
| 2015-2016 | 0 | -3 | -3 | 70 | 0 | 2 | 1 | 73 | -142 | -69 |
| Average | 0 | -1 | -1 | 88 | 10 | 6 | 5 | 108 | -138 | -30 |









MBR0065 Page 1 of 1 9/15/2016 10:46:03AM